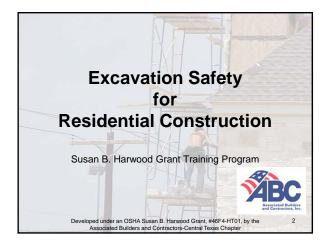
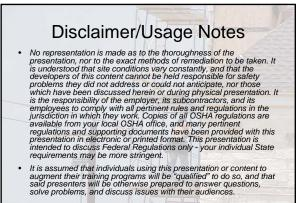
С	atego	orizing Work S	pad	ce
	Restricted e ed for conti		confine	d Space
Permit- Required Confined Space	YES	Hazardous Atmosphege Engulfment Hazard Or Configuration Hazard Or Any other recognized serious hazard	NO	Non Permit Required Space





<section-header><list-item><list-item><list-item><list-item><list-item>

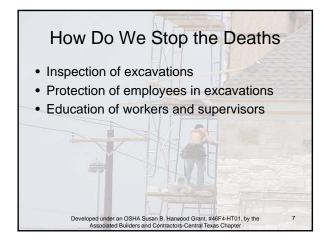


Developed under an OSHA Susan B. Harwood Grant, #46F4-HT01, by the Associated Builders and Contractors-Central Texas Chapter

4



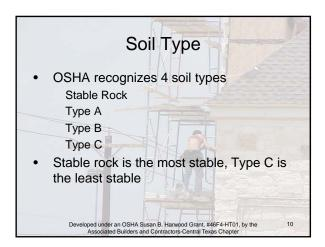




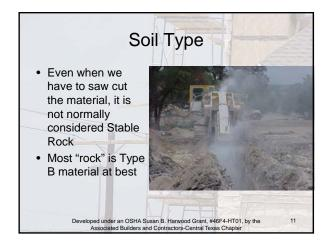











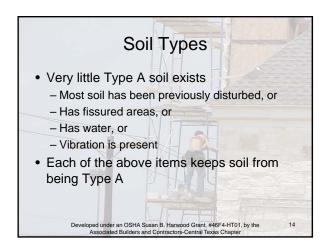





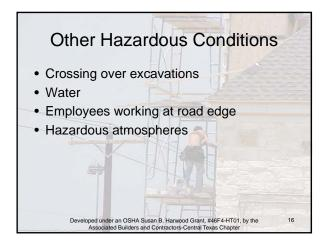








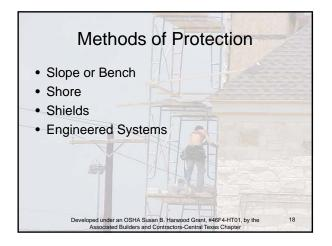




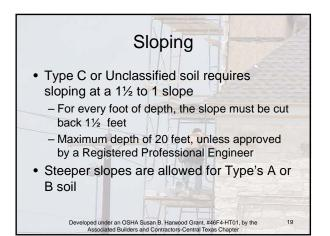




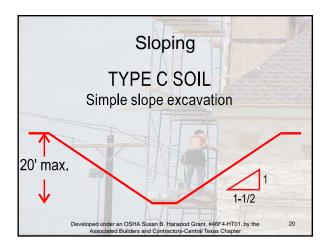




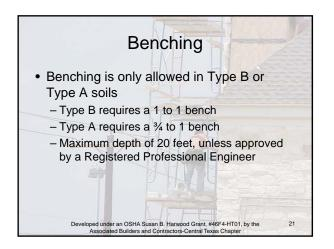


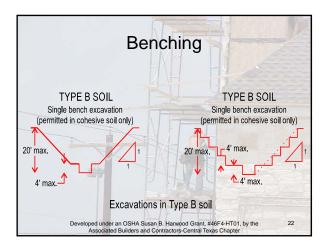




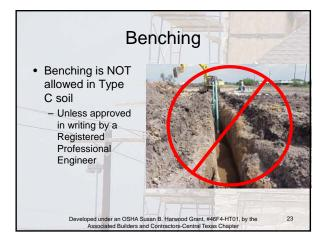


























Engineered Systems

- In some cases, normal protection methods will not work
- · In those cases, a Registered Professional Engineer must be consulted for guidance

